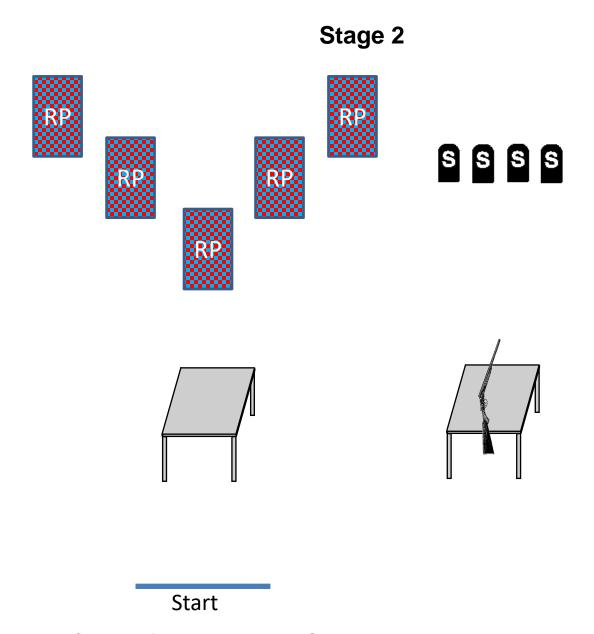


Round Count: Rifle: 10, Pistols: 10, Shotgun: 4+

Staging: Shotgun staged on the right table; pistols are holstered. Start with rifle in hands, one foot touching start plate.

Line: Pass the Ammunition!

ATB: With the rifle, starting on either end engage 3 rifle/pistol targets in a 1-1-3 sweep, repeat instructions with the next 5 rounds starting on the opposite end. Make rifle safe on left table and with pistols engage the targets per the rifle instruction. Move to right table and with shotgun knock down the 4 shotgun targets in any order.

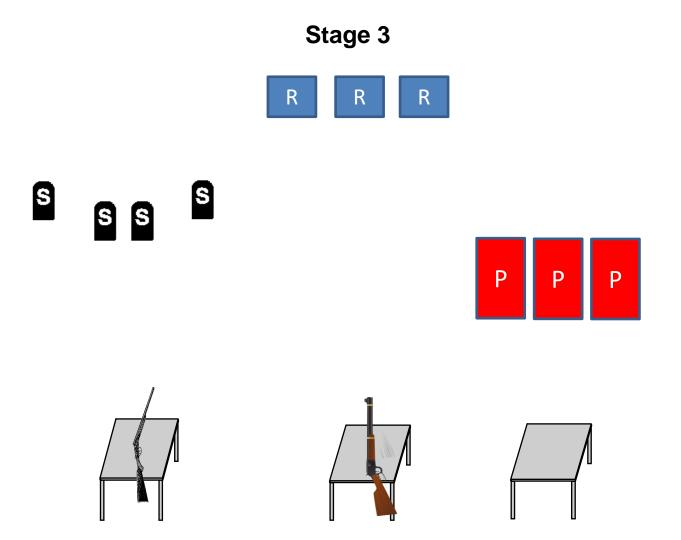


Round Count: Rifle: 10, Pistols: 10, Shotgun: 4+

Staging: Shotgun staged on the right table; pistols are holstered. Start with rifle in hands, one foot touching start plate.

Line: Charge!

ATB: With the rifle, then pistol, quadruple tap each of the five rifle/pistol targets. Shoot rifle from the start position and then move to left table and continue with pistols. Move to right table and with shotgun knock down the 4 shotgun targets in any order.

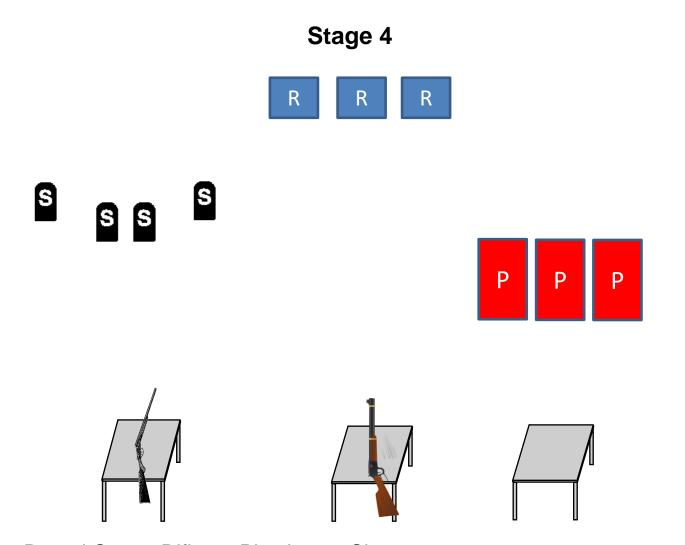


Round Count: Rifle: 10, Pistols: 10, Shotgun 4+

Staging: Rifle staged on middle table, shotgun on left table; pistols are holstered. Start standing behind either right or left table, hands on hat.

Line: Eat lead and die!

ATB: If starting at left table, with shotgun knock down the 4 shotgun targets in any order. Move to middle table and with the rifle, starting on either end, with 5 rounds engage the rifle targets in the following order: T1, T3, T1, T2, T1, repeat with second 5 rounds starting on the opposite end. Move to right table (at least one foot behind table) and with pistols engage the pistol targets per the rifle instruction.

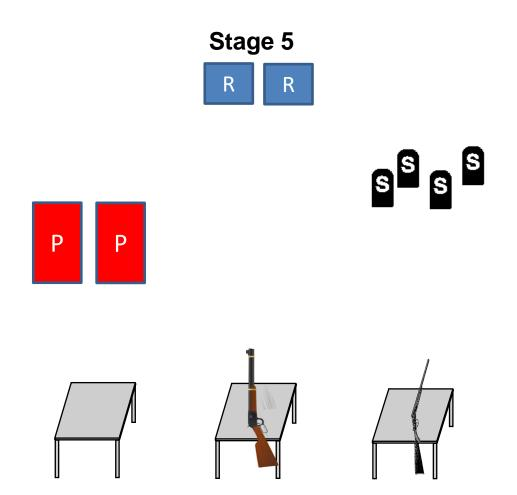


Round Count: Rifle: 9, Pistols: 10, Shotgun 4+

Staging: Rifle staged on middle table, shotgun on left table; pistols are holstered. Start standing in front of left table, hands on table.

Line: Outside, Outside First!

ATB: With shotgun knock down (engage) the 2 outside targets first, then the 2 inside targets. (Make up missed targets in any order.) Move to middle table and with the rifle, starting on either end, engage the rifle targets in 3 straight sweeps (yes, that means no double taps). Move to right table (at least one foot behind table) and with pistols engage the pistol targets per the rifle instruction, placing the 10th round on any pistol target.

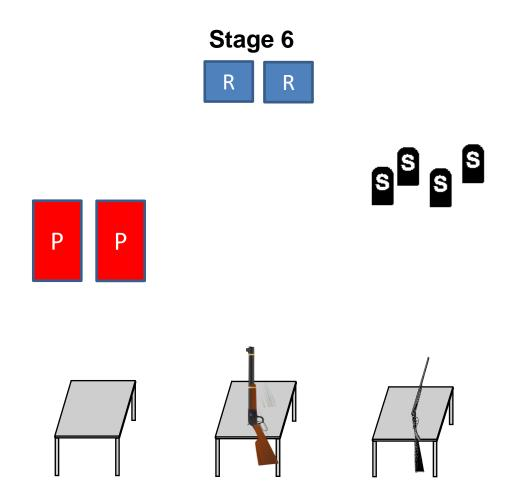


Rifle = 10, Pistols = 10, Shotgun = 4+

Staging: Pistols holstered, rifle staged on middle table and shotgun on right table. Start at middle table, both hands on, but not holding rifle.

Line: Don't shoot the piano player!

ATB: Pickup rifle and engage the rifle targets by in an alternating progressive sweep for 10 rounds. (I.e. 1, 2, 3, 4.) Move to table of choice, if going to the right table, with shotgun knock down the four shotgun targets in any order. Move to left table and with pistols engage the pistol targets per the rifle instructions.



Rifle = 10, Pistols = 10, Shotgun = 4+

Staging: Pistols holstered, rifle staged on middle table and shotgun on right table. Start behind either right or left table, hands lose at sides.

Line: Do you feel lucky!

ATB: If starting on left table with pistols alternate between the 2 pistol targets double taping them. Move to center table and with rifle engage the rifle targets per the pistol instructions. Move to right table and knock down the 4 shotgun targets in any order.