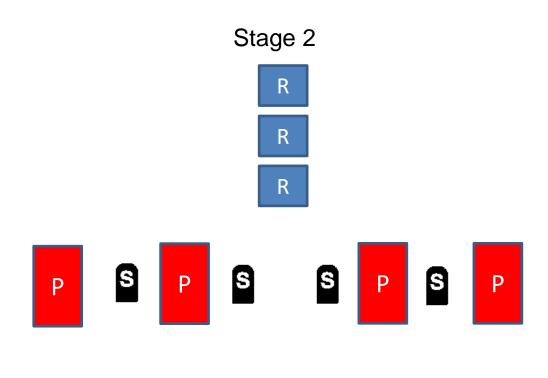


Staging: Pistols holstered, rifle staged on table. Start with shotgun in hands, one foot touching the start plate.

Line: Hey fat guy, have a Merry Christmas!

ATB: Engage the four clay targets with the shotgun, magic BBs count. Next, anywhere between the start plate and table knock down the four shotgun targets in any order. Make shotgun safe on table. Next with the rifle engage the three rifle targets in three straight sweeps from either end (no double taps). Place the first or last round on the middle target. With pistols engage the pistol targets in two 2-1-1-1 sweeps.

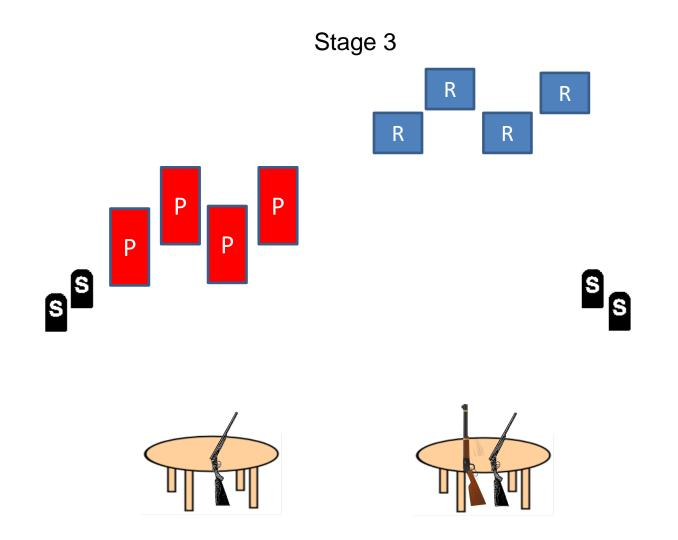




Staging: Pistols holstered, rifle and shotgun staged on table. Start behind table, both hands touching, but not holding a gun.

Line: What the heck are deer doing on the roof!

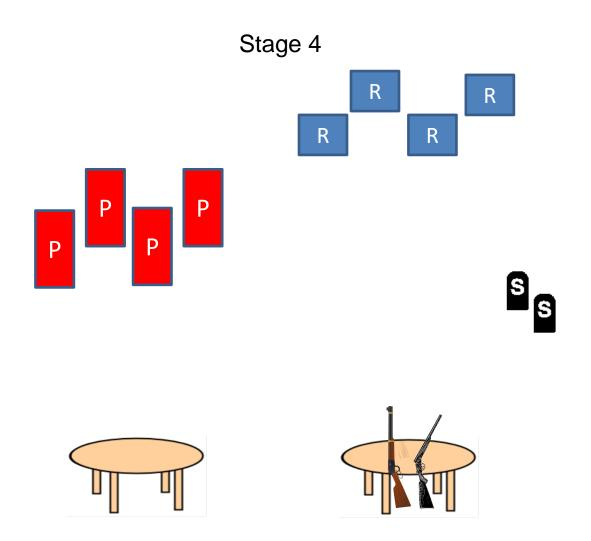
ATB: Shooter's choice of gun order, but rifle can't be last. With the rifle engage the rifle targets in a double tap Nevada sweep, starting on any target. With pistols engage the pistol targets in a ten round Nevada sweep, starting on either end. With the shotgun knock down the four shotgun targets in any order.



Staging: Pistols holstered, rifle staged on right table and shotgun staged on either left or right table. Start standing behind table of choice, both hands on table, not touching a gun. Gun order will be shotgun, pistol, rifle, shotgun or shotgun, rifle, pistol, shotgun.

Line: I get the feeling someone is watching us!

ATB: If starting at the left table, first use the shotgun to knock down the two shotgun targets at that position. Next with pistol engage the pistol targets in a progressive sweep, i.e., 1 on 1, 2 on 2, 3 on 3, and 4 on 4. Take shotgun to right table and make safe. With the rifle engage the rifle targets per the pistol instructions. Finally, with the shotgun knock down the two shotgun targets.

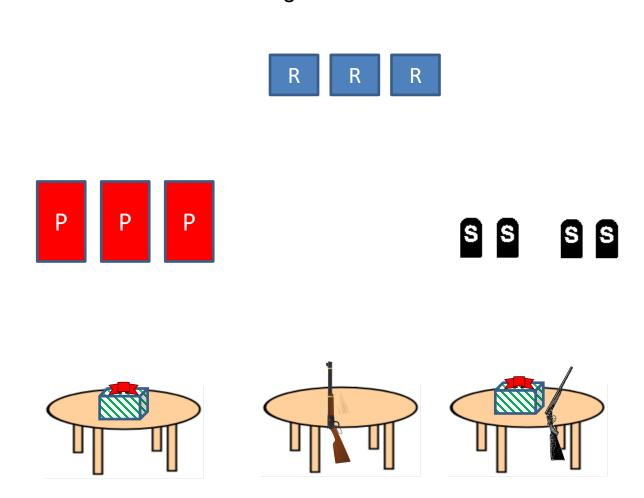


Staging: Pistols holstered, rifle and shotgun staged on right table. Start standing behind table of choice, both hands on your hat.

Line: I hear you've been naughty, Santa's pissed!

ATB: If starting at the left table, with pistol, starting on either end, engage the pistol targets in a degrading sweeps, i.e., 1, 2, 3, 4 - 1, 2, 3 - 1, 2 - 1. Move to the right table and with the rifle engage the rifle targets per the pistol instructions. Lastly, with the shotgun knock down the two shotgun targets.

Stage 5

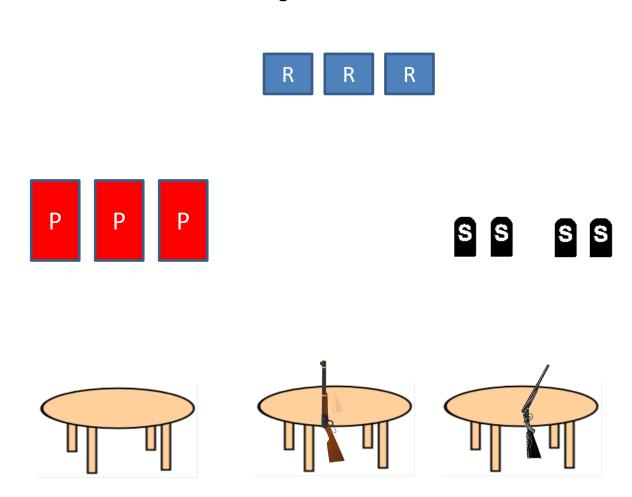


Staging: Pistols holstered, rifle stage on middle table and shotgun staged on the right table. Start standing behind either left or right table holding gift box in both hands.

Line: It is better to give; but I still like getting!

ATB: Place box on table. If starting behind left table, with first pistol, starting on either end, engage pistol targets by double tapping the two end targets, then place one round on the middle target. Repeat instructions with the second pistol. Move to middle table and with rifle engage rifle targets per pistol instructions. Move to the right table and with the shotgun knock down the shotgun targets in any order.

Stage 6



Staging: Pistols holstered, rifle stage on middle table and shotgun staged on the right table. Start standing behind middle table with both hands on cheeks.

Line: Momma is kissing Santa!

ATB: With the rifle, starting on either end, sweep the three rifle targets and then place double tap the middle target. Repeat instruction with the next five rounds. Move to either right or left table. With shotgun knock down the four shotgun targets. With the pistols engage the pistol targets per the rifle instructions.