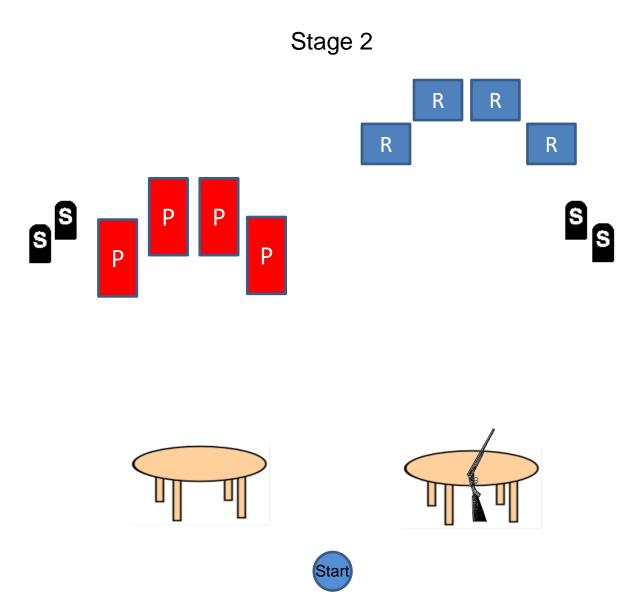


Staging: Pistols holstered, shotgun staged on either left or right table. Start standing with rifle in hands and one foot touching plate.

Line: Ho, Ho, Ho!

ATB: With rifle engage rifle targets with at least 2 rounds on each target for 9 rounds, then shoot the "ornament" for a 5 second bonus target (any hit on the clay itself counts, but a miss of the clay won't count as a miss). Move to either left or right table and make rifle safe. If moving to left table, with pistols place at least 2 rounds on each pistol target. Then with the shotgun knock down the two shotgun targets on the left, then move to the right table and knock down the two shotgun targets on the right. Reverse pistol and shotgun order if you move first to right table.

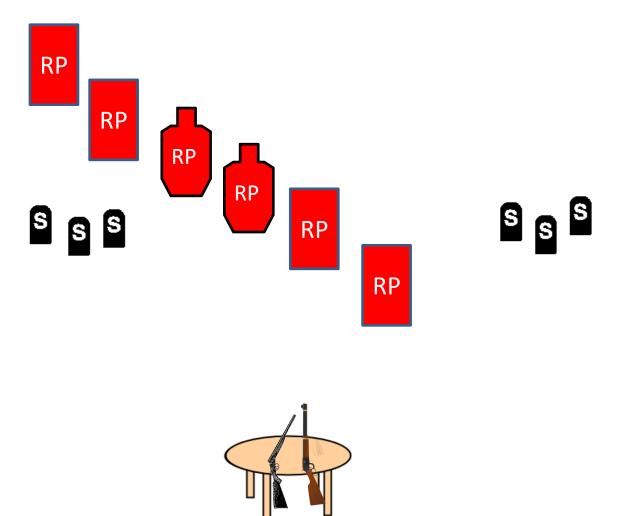


Staging: Pistols holstered; shotgun staged on right table. Start standing with rifle in hands and one foot touching plate.

Line: Hey, get them reindeer off my roof!

ATB: With rifle engage rifle targets by first placing one round on each of the inside targets, then 3 rounds on each of the outside targets, then one round on each of the inside targets. Next move to right table and make rifle safe. With shotgun knock down the two shotgun targets on the right, then take shotgun to left table and make safe. Next with pistols engage pistol targets per rifle instructions. Then with shotgun knock down the two shotgun targets on the two shotgun targets on the left.



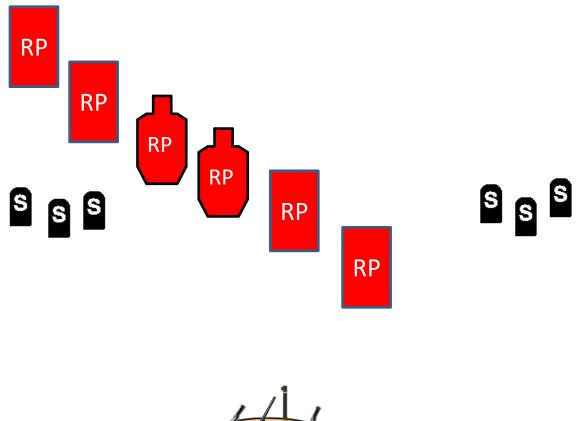


Staging: Pistols holstered, rifle and shotgun staged on table. Start standing behind table with hands on table, not touching a gun.

Line: Look, an elf!

ATB: Shooter's choice of gun order but rifle can't be shot last. With rifle and pistols engage rifle/pistol targets from either end in a 4-3-3-4-3-3 sweep. With shotgun knock down the six shotgun targets in any order.



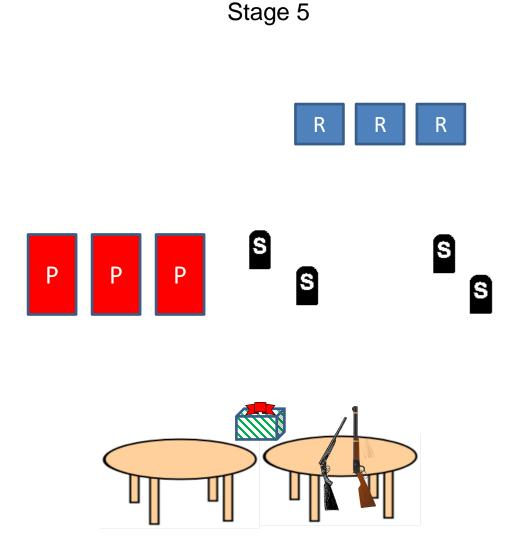




Staging: All guns staged on table. Start standing behind table with gun(s) of choice in hands.

Line: All I want for Christmas is peace through superior fire power!

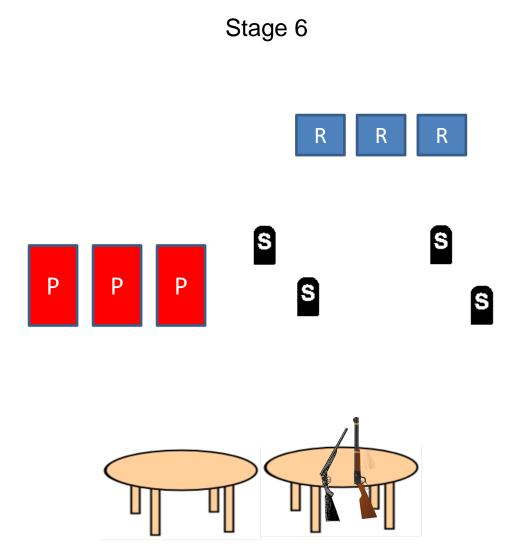
ATB: Shooter's choice of gun order but rifle can't be shot last. With rifle and pistols engage rifle/pistol targets in the following order: starting on either end do a progressive (Lawrence Welk) sweep of the first four targets, then starting on target three, repeat instructions ending on target 6. With shotgun knock down the six shotgun targets in any order.



Staging: Pistols holstered, rifle and shotgun staged on the right table. Start standing behind either left or right table holding gift box in both hands.

Line: I hope I got something good!

ATB: Place box on table. Guns may be shot in any order as long as rifle isn't shot last. If starting behind left table, with pistols starting on any target, engage pistol targets in a continuous Nevada sweep. Move to right table and with rifle engage rifle targets per pistol instructions. With shotgun knock down the shotgun targets in any order. Long guns may be made safe on either table.



Staging: Pistols holstered, rifle and shotgun staged on the right table. Start standing behind either left or right table hands on your hat.

Line: Hello, Santa!

ATB: Guns may be shot in any order as long as rifle isn't shot last. If starting behind right table, with rifle engage rifle targets with 5 rounds in a 3-1-1 sweep starting from either end. Repeat instructions with the next 5 rounds. With shotgun knock down the shotgun targets in any order. Long guns may be made safe on either table. Move to left table and with pistols engage pistol targets per rifle instructions.