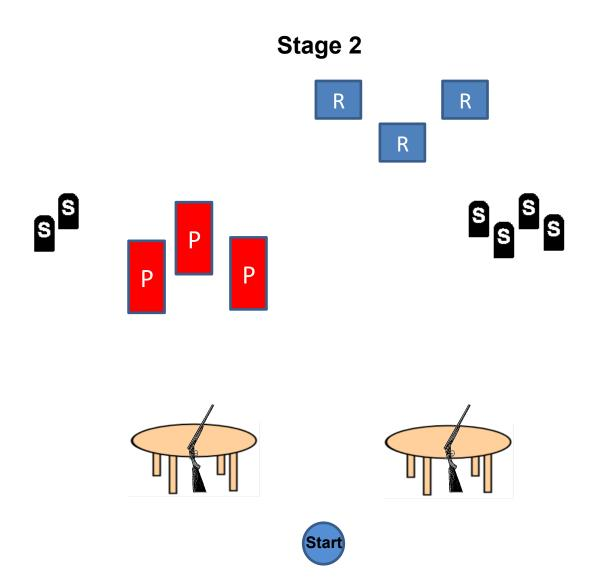


Staging: Pistols holstered, shotgun staged on either left or right table. Start standing with rifle in hands and one foot touching plate.

Line: Hey, Mr. Grinch is trying to steal our presents!

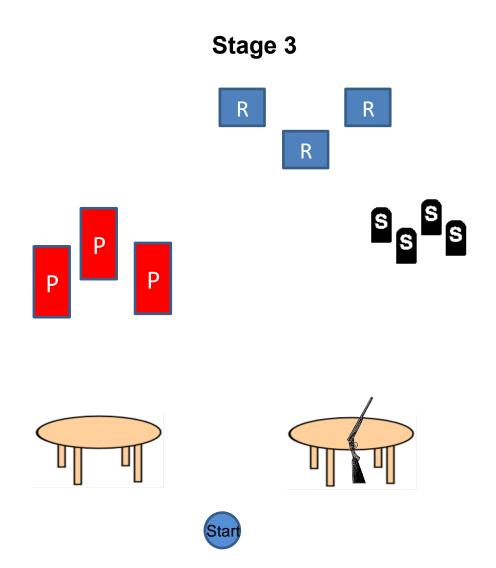
ATB: With rifle engage rifle targets in a triple tap sweep starting on either end, then shoot the further "ornament" for a 5 second bonus target (any hit on the clay itself counts, but a miss of the clay won't count as a miss). Move to either left or right table and make rifle safe. If moving to left table, with pistols repeat rifle instructions using the near "ornament." Then with the shotgun knock down the two shotgun targets on the left, then move to the right table and knock down the four shotgun targets in any order. If moving on the right table reverse pistol and shotgun order. You can now use the shotgun to shoot any clays not hit for a bonus.



Staging: Pistols holstered, shotgun staged on either left or right table. Start standing with rifle at cowboy port arms and one foot touching plate.

Line: You're a mean one Mr. Grinch!

ATB: With rifle starting on either end, engage rifle targets in a Nevada sweep double tapping the middle target each time. Move to either left or right table and make rifle safe. If moving to left table, with pistols repeat rifle instructions. Then with the shotgun knock down the two shotgun targets on the left, then move to the right table and knock down the four shotgun targets in any order. Reverse pistol and shotgun order if you move first to right table.

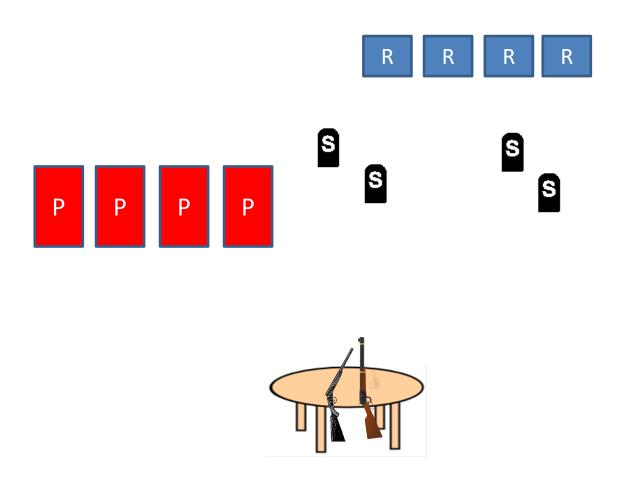


Staging: Pistols are holstered, shotgun staged on right table. Start standing with rifle in hands and one foot touching plate.

Line: Mr. Grinch, you are like a sourcrout and toadstool sandwich!

ATB: With rifle engage rifle targets by double taping an end target then triple tap the middle target, repeat instructions with the next 5 rounds starting on the opposite end target. Move to either left or right table and make rifle safe. If moving to left table, with pistols repeat rifle instructions. Then move to the right table and knock down the four shotgun targets in any order.

Stage 4

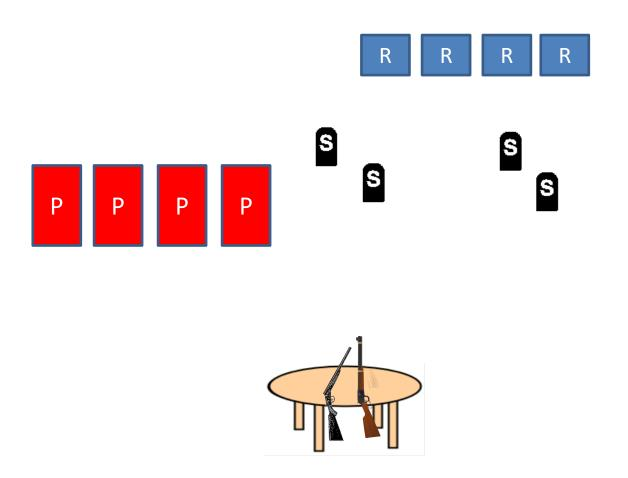


Staging: Pistols holstered, rifle and shotgun staged on the table. Start standing behind table both hands covering your eyes.

Line: I can't look, the Grinch stole all the presents!

ATB: Guns may be shot in any order as long as rifle isn't shot last. With pistols starting on any end, engage pistol targets in a Lawrence Welk sweep (1 on 1, 2 on 2, 3 on 3, 4 on 4.) With the rifle engage rifle targets per pistol instructions. With shotgun knock down the shotgun targets in any order.

Stage 5

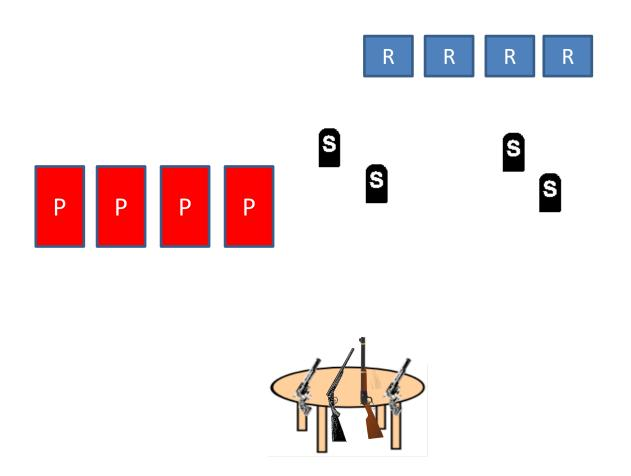


Staging: Pistols holstered, rifle and shotgun staged on the table. Start standing behind table both hands on your stomach.

Line: Mr. Grinch, you are worse than a seasick crocodile!

ATB: Guns may be shot in any order as long as rifle isn't shot last. With pistols starting on any end, engage pistol targets by first sweeping all 4 targets, then starting each time on the same end, sweep 3 targets, then 2 targets, then 1 target. With the rifle engage rifle targets per pistol instructions. With shotgun knock down the shotgun targets in any order.

Stage 6



Staging: All guns staged on the table. Start standing behind table both hands cupping your ears.

Line: Hey Grinch, can you hear the Christmas Carols?

ATB: Guns may be shot in any order as long as rifle isn't shot last. With pistols, starting on either end, engage the pistol targets in a 1, 4, 2, 3 sweep. Pistols can be either returned to the table or holstered. With the rifle engage rifle targets per pistol instructions. With shotgun knock down the shotgun targets in any order.