

You see a cloud of dust on the horizon. It looks like a large group of riders heading your way fast. There is something odd about the group, they seem rather smallish, even adjusting for the distance. This could be bad; it may be the Shetland raiders, a notorious gang of ruffians!

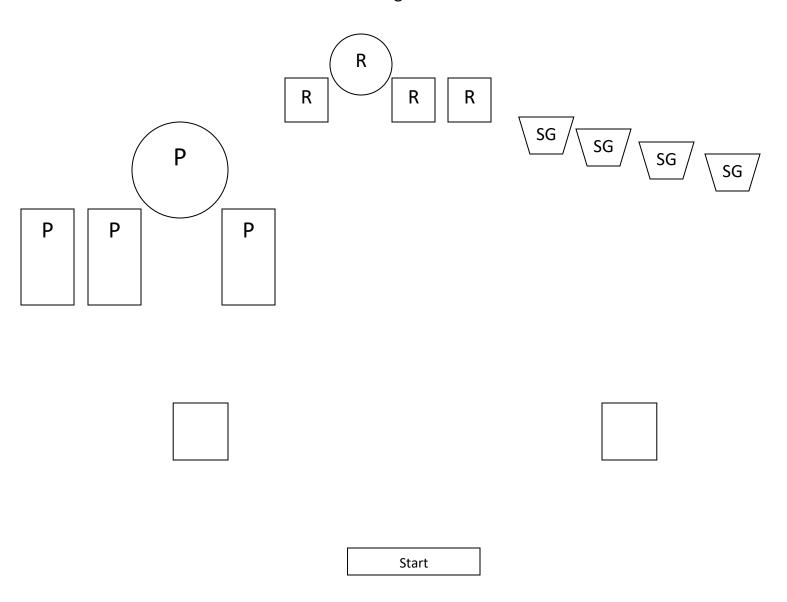
Round Count: 10 Rifle, 10 Pistol, 4+ Shotgun

Staging: Rifle in hands, pistols holstered and shotgun on right table. Start with one foot touching the start plate.

Line: Aim low boys, they're riding Shetland ponies!

ATB: Engage rifle targets by first sweeping the three square targets then double tapping the round target. Repeat instructions with second five rounds. Proceed to either right or left table and make rifle safe. At the left table engage pistol targets per rifle instructions. At the right table knock down the four shotgun targets in any order. You must have at least one foot behind the table at both positions.

Stage 2



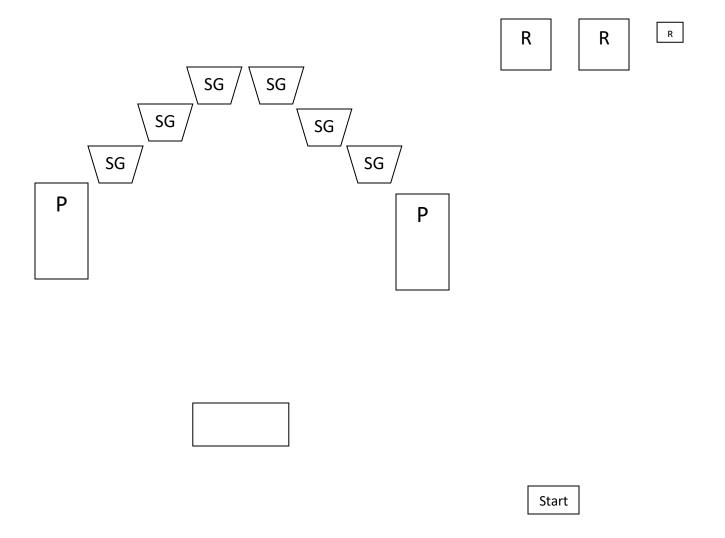
Seeing that you have prevailed against the Shetland Gang you decide to head to town and celebrate with some suitable beverages.

Round Count: 10 Rifle, 10 Pistol, & 4+ Shotgun

Staging: Rifle in hands, pistols holstered, shotgun on right table. Start standing with one foot touching the start plate.

Line: Yippie-i-aye!

ATB: With rifle engage the rifle targets by first double tapping the round target and then sweeping the three square targets, repeat instructions with second five rounds. Next go to either the right or left table and make rifle safe. At the left table engage pistol targets per the rifle instructions. At the right table knock down the four shotgun targets in any order. You must have at least one foot behind the table at both positions.



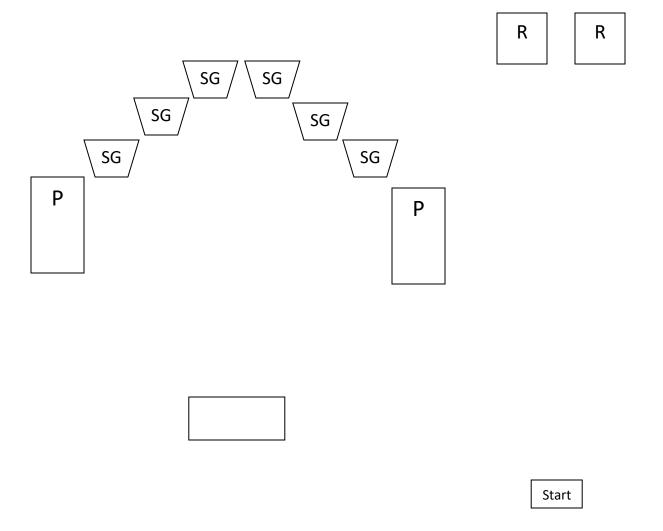
Seems like a lot of men and women are wearing masks these days, what with that?

Round Count: 10+1 Rifle, 10 Pistol, 6+ Shotgun

Staging: Pistols holstered, shotgun staged on table and rifle held at cowboy port arms. Start standing with one foot on start plate.

Line: Who are these masked cowfolks!

ATB: Engage the two rifle targets in an alternating Lawrence Welk sweep starting on either target, i.e. 1 on 1, 2 on 2, 3 on 1, and 4 on 2. For a 10 second bonus, reload one round off your person and engage the bonus target (you do not have to engage the bonus target). Go to table and make rifle safe. You may shoot either shotgun or pistol next. With pistol engage pistol targets as per rifle. With shotgun knock down the six shotgun targets in any order.



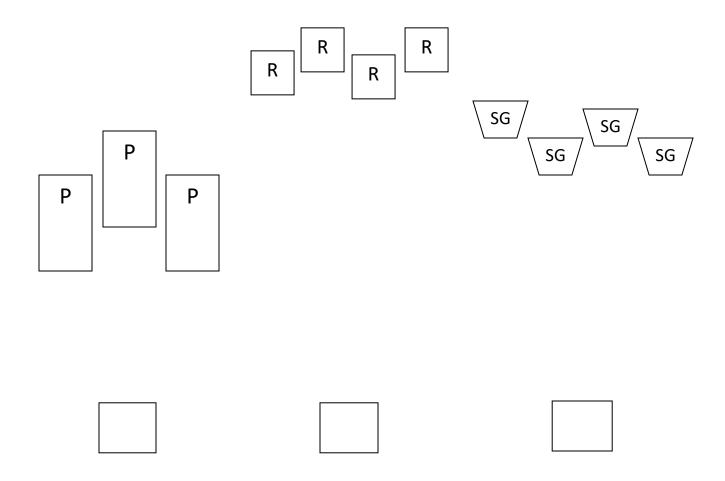
There is lots of talk about town concerning the pandemic. It is kind of a real downer; folks could use some perking up!

Round Count: 10 Rifle, 10 Pistol, 6+ Shotgun

Staging: Pistols holstered, shotgun on table and rifle held at cowboy port arms. Start standing with one foot on start plate.

Line: Let's Party!

ATB: Place 5 rounds on each of the two rifle targets. Go to table and make rifle safe. You may shoot either shotgun or pistol next. With pistol engage pistol targets as per rifle. With shotgun knock down the shotgun targets starting with the two most inside targets, then the two middle targets and finally the two outside targets.



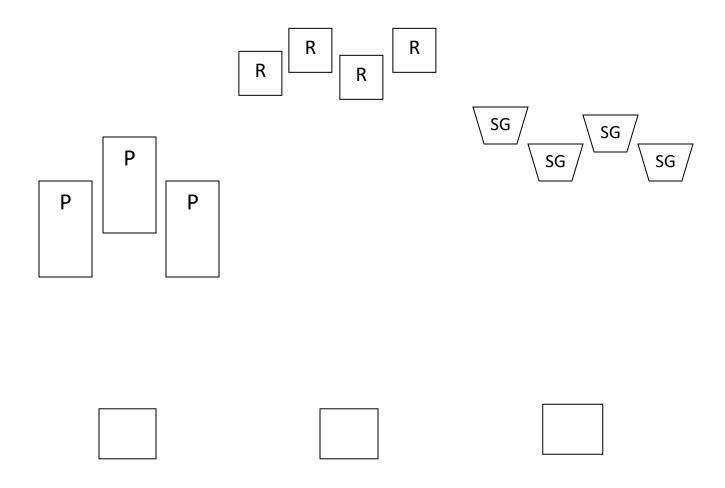
It was a hard winter, but you kept most of your herd alive. Now its time to move them to market and reap your award.

Round Count: 10 Rifle, 10 Pistol, 4+ Shotgun

Staging: Rifle on middle table, pistols holstered and shotgun on right table. Start behind table of choice, both hands on table, not touching a gun.

Line: Head'em Up!

ATB: If starting at pistol position engage the pistols targets with two five round Nevada sweeps. (Note: You must have at least one foot behind the table.) Go to rifle position and engage rifle targets in a ten round Nevada sweep. Move to the shotgun position. Knock down the four shotgun targets in any order.



Well, you made it to market and have some money and time to spend. Seems there is a rodeo in town, that should right nice fun!

Round Count: 10 Rifle, 10 Pistol, 4+ Shotgun

Staging: Rifle on middle table, pistols on left table and shotgun on right table. Start behind table of choice, both hands on, but not holding, gun(s) of choice.

Line: Ride'em Cowboys!

ATB: If starting at the pistol position, starting on either end, engage the pistol targets with two 2-1-2 sweeps, yes, each sweep can start on different ends. After use, pistols may be returned to the table or holstered. (Note: You must have at least one foot behind the table.) Go to the rifle position and engage the rifle targets in a double tap sweep, then place the last two rounds on the two middle targets. Move to the shotgun position and knock down the four shotgun targets in any order.