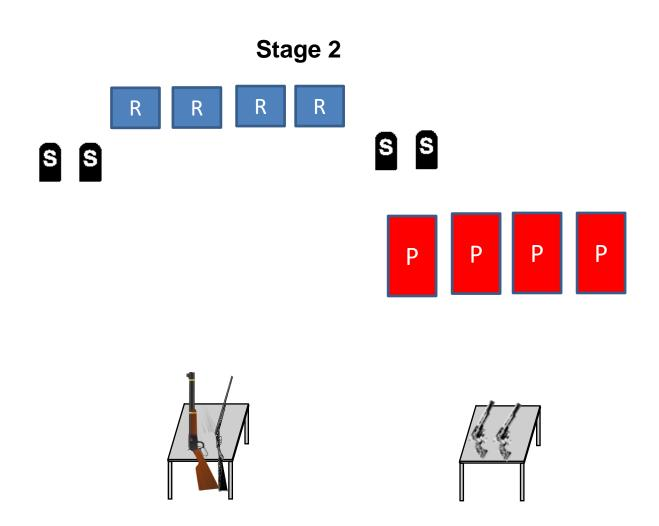


Rifle = 10, Pistols = 10, Shotgun = 4+

Staging: Pistols holstered, rifle and shotgun staged on left table. Start at table of choice, hands on hat.

Line: Let it rip!

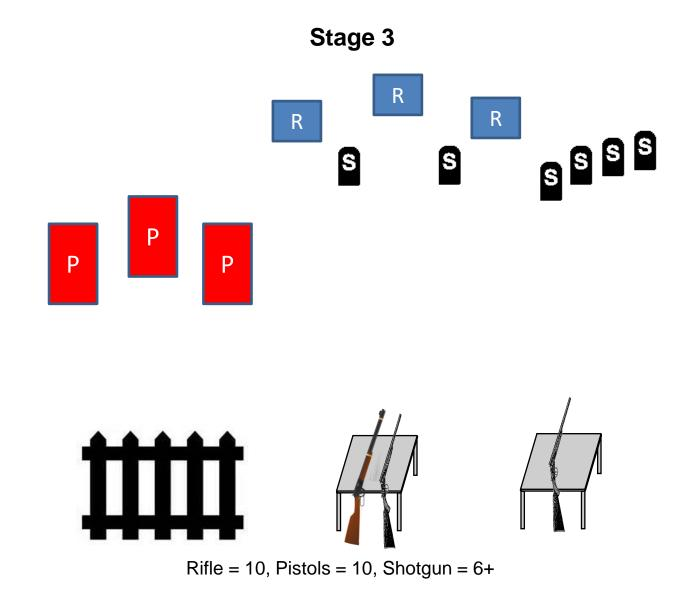
ATB: If starting at left table, with shotgun knock down the four shotgun targets in any order. Next, with rifle, starting at either end, engage the rifle targets in a reverse Lawrence Welk sweep (i.e. 4 on T1, 3 on T2, 2 on T3 and 1 on T4). Move to right table and from behind the table with pistols engage the pistol targets per the rifle instructions. Reverse gun order if starting at right table.



Staging: Pistols staged on right table, rifle and shotgun staged on left table. Start at table of choice, hands on table, not touching a gun.

Line: You're a cheater!

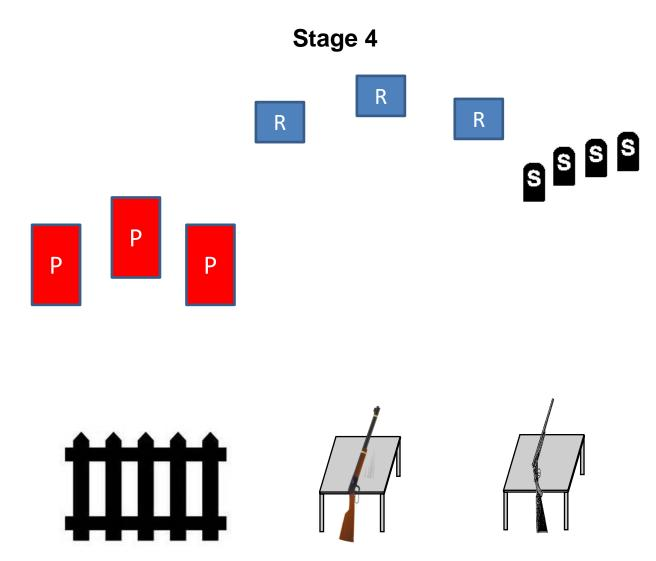
ATB: If starting at left table, with shotgun knock down the four shotgun targets in any order. Next, with rifle, starting on any target, engage the rifle targets in a 10 round Nevada sweep. Move to right table and from behind table with pistols engage the pistol targets per the rifle instructions. Reverse gun order if starting at right table. After use pistols may be holstered or returned to the table.



Staging: Pistols holstered, rifle on left table, shotgun on right or left table. Start standing at position of choice, hands at low surrender.

Line: On the count of 3, draw; 3!

ATB: If starting at left position from behind the fence, with pistols, engage pistol targets by first double taping the middle target, then sweep the three targets, repeat instructions with second five rounds. Move to left table and with rifle engage the rifle targets per the pistol instructions. Make rifle safe and with shotgun knock down the two shotgun targets at that position. Move to right table and with the shotgun knock down the four shotgun targets at that position in any order.

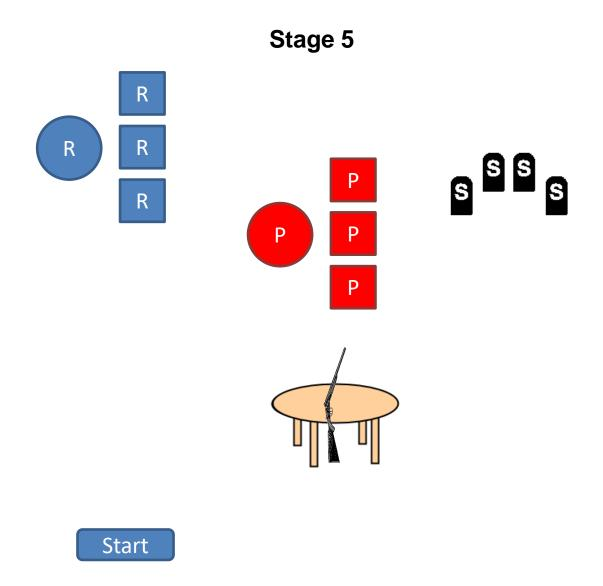


Rifle = 10, Pistols = 10, Shotgun = 4+

Staging: Pistols holstered, rifle on left table, shotgun on right table. Start standing a position of choice, hands at full surrender.

Line: Shall we dance?

ATB: If starting at left position from behind the fence, with pistols, engage pistol targets by first alternating between the two outside targets for four rounds, then place one round on the middle target, repeat instructions for second five rounds. Move to left table and with rifle engage the rifle targets per the pistol instructions. Move to right table and with the shotgun knock down the four shotgun targets in any order.

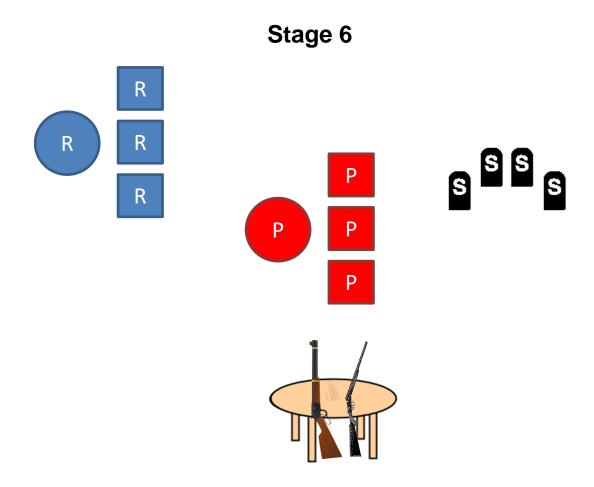


Round Count: Rifle: 10, Pistols: 10, Shotgun: 4+

Staging: Rifle in hands, shotgun on table. Pistols are holstered. Start standing with one foot touching the start plate.

Line: Eat lead and die!

ATB: With rifle, engage the rifle targets by first double tapping the circle, then double tap sweep the vertical targets, then double tap the circle. Make rifle safe on table. Shooter's choice of shotgun and pistols order. With pistols engage the pistol targets per the rifle instructions. With shotgun knock down the 4 shotgun targets in any order.



Round Count: Rifle: 10, Pistols: 10, Shotgun: 4+

Staging: Rifle and shotgun on table. Pistols are holstered. Start standing behind table with gun(s) of choice in hand(s)

Line: Smile when you say that!

ATB: Gun order shooter's choice, rifle not last. With rifle, engage the rifle targets by first sweeping the vertical targets, then place four rounds on the circle, then sweep the vertical targets again. With pistols engage the pistol targets per the rifle instructions. With shotgun knock down the 4 shotgun targets in any order.