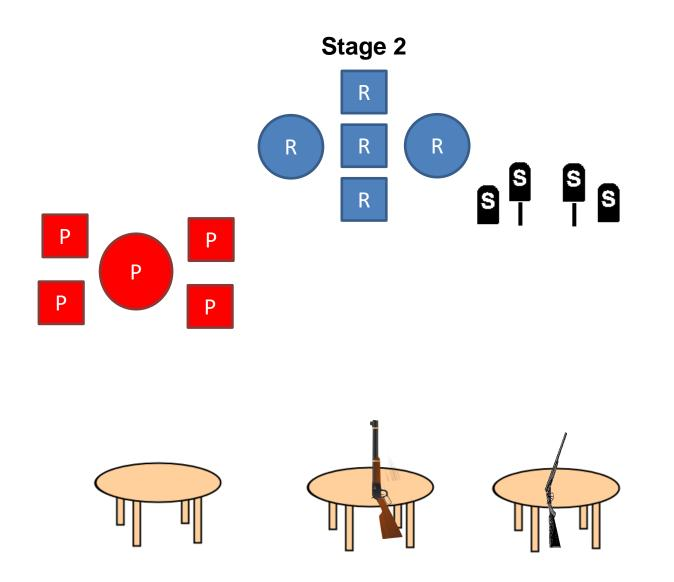


Round Count: Rifle: 10, Pistols: 10, Shotgun: 4+

Staging: Rifle staged on middle table, shotgun on right table. Pistols are holstered. Start standing behind table of choice, hands on hat.

Line: I'm coming; and hell is coming with me!

ATB: If starting at left table, with pistols place two rounds on each pistol target, no double taps. Move middle table and engage rifle targets per the pistol instruction. Move to right table and with shotgun knock down the four shotgun targets in any order.



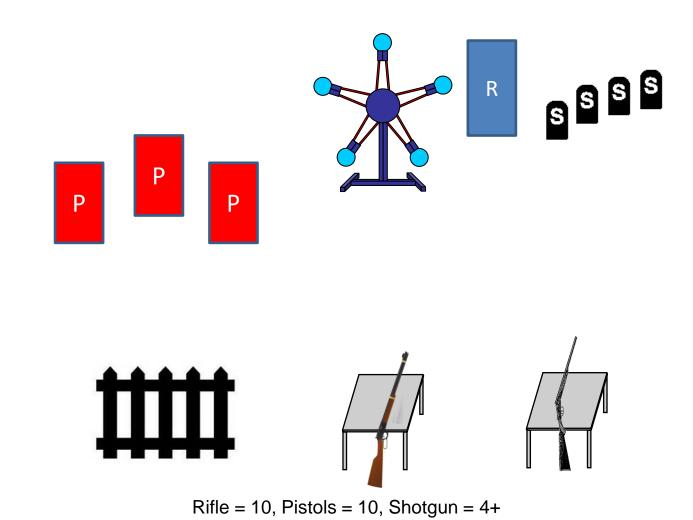
Round Count: Rifle: 9, Pistols: 10, Shotgun: 4+

Staging: Rifle staged on middle table, shotgun on right table. Pistols are holstered. Start standing behind table of choice, hands on table, not touching a gun.

Line: Well..., bye.

ATB: If starting at left table, with pistols triple tap the round target, then sweep the four square targets and then triple tap the round target. Move middle table and engage rifle targets per the pistol instructions, except you will start and end on different round targets. Move to right table and with the shotgun first knock down the two tall shotgun targets and then the two short shotgun targets.

Stage 3

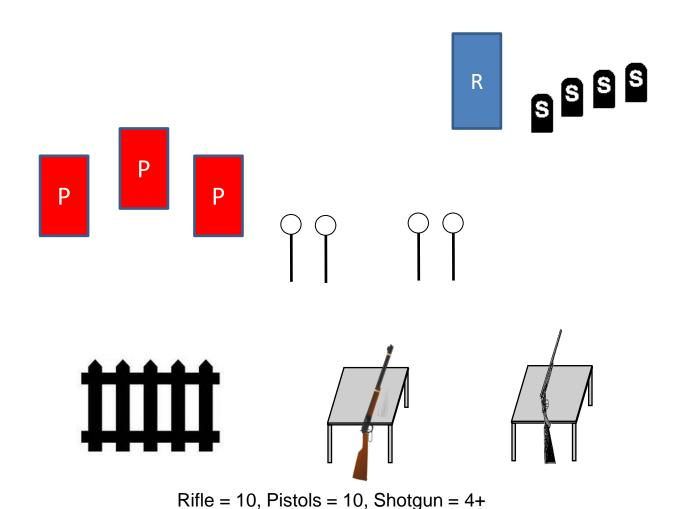


Staging: Pistols holstered, rifle on left table, shotgun on right table. Start standing at position of choice, hands at low surrender.

Line: Should I hate him? Yes, I should!

ATB: If starting at left position from behind the fence, with pistols, engage pistol targets by first sweeping the three targets, then double tap the middle target. Repeat instructions with second five rounds. Move to left table and with rifle knock down the five star plates, place any remaining rounds on the dump target. Misses on the dump target count as misses as well as any plates left on the star. Move to the right table. With the shotgun knock down the four shotgun targets in any order, you can make up plates left on the star by placing a round for each plate on the dump target

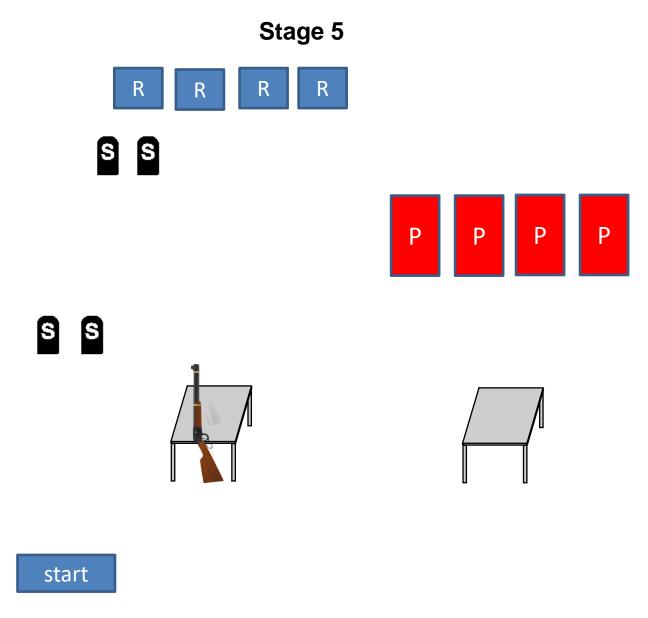
Stage 4



Staging: Pistols holstered, rifle on left table, shotgun on right table. Start standing at position of choice, hands at touching gun(s) of choice.

Line: You look like a ghost walked over your grave!

ATB: If starting at left position from behind the fence, with pistols, engage pistol targets in two five round Nevada sweeps, both starting on any target. Move to left table. With rifle engage the four clay targets till hit, place any remaining rounds on the dump target. Misses on the dump target count as misses as well as clays not hit. Move to the right table. With the shotgun knock down the four shotgun targets in any order, you can make up clays not hit as well.

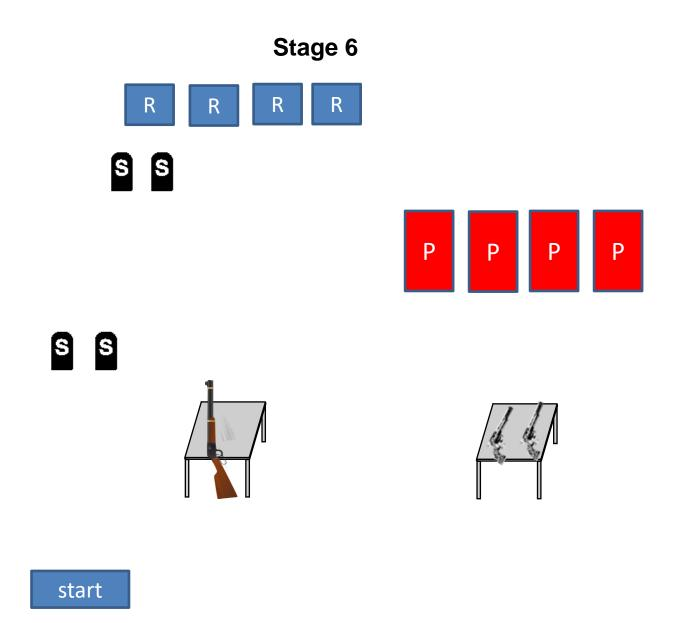


Rifle = 10, Pistols = 10, Shotgun = 4+

Staging: Pistols holstered; rifle staged on left table. Start with shotgun in hands, one foot touching start plate..

Line: I'm making it my fight!

ATB: Knock down the two shotgun targets, move to left table and knock down the remaining two shotgun targets and make shotgun safe on table. Next, with rifle, starting at either end, engage the rifle targets in a Lawrence Welk sweep (i.e. 1 on T1, 2 on T2, 3 on T3 and 4 on T4). Move to right table and from behind the table with pistols engage the pistol targets per the rifle instructions.



Rifle = 10, Pistols = 10, Shotgun = 4+

Staging: Rifle staged on left table, pistols on right table. Start with shotgun in hands, one foot touching start plate..

Line: I see fear in your eyes!

ATB: Knock down the two shotgun targets, move to left table and knock down the remaining two shotgun targets and make shotgun safe on table. Next, with rifle, starting at either end, engage the rifle targets in a 2-3-3-2 sweep. Move to right table and from behind the table with pistols engage the pistol targets per the rifle instructions.